ARCHITECTURAL GRATES + DRAINS







100MNDG20 Linear Drainage System

Stormtech is the only linear drainage system available with full Greentag and Watermark certification across our complete product range.









100MNDG20

Linear Drainage System

100mm wide Marc Newson designed stainless steel grate with uPVC channel.

A world first in architectural linear grates, the partnership with Marc Newson has created a new decorative solution for wet areas, incorporating Newson's signature tessellated hexagonal pattern.

Kits longer than 3000mm available on request.



Code 100MNDG20

Range 100

Grate Style MND

Category Modular Kits

Channel Material uPVC

Steel Grade 316

Grates longer than 1500mm supplied in sections. Tile Inserts longer than 1200mm supplied in sections. Channels over 3000mm supplied in sections with joiner.

SPECIFICATIONS + DIMENSIONS

Channel Width 106mm **Channel Depth** 23mm

Length(s) 900mm 1000mm 1200mm 1500mm

1800mm 1900mm 2000mm 2200mm

2400mm 2700mm 3000mm

Outlet Size DN80, DN100

STORMTECH COLOUR FINISHES















Electroplate finishes subject to natural variation with time and local environment. Factors such as pools/surf beaches may require electropolishing. Contact us for suitability.

PRODUCT APPLICATIONS

Bathroom Drainage Aged / Health Care Drainage **Balcony Drainage** Commercial Drainage Courtyard / Patio Drainage Pool and Spa Area Drainage

Hospitality Drainage Paved Area Drainage Shower Drainage Multi-Residential Drainage Special Needs Drainage Suspended Slab Drainage

Copyright © Stormtech Pty Ltd. Patent 733361. Drawings not to scale, please use dimensions shown.



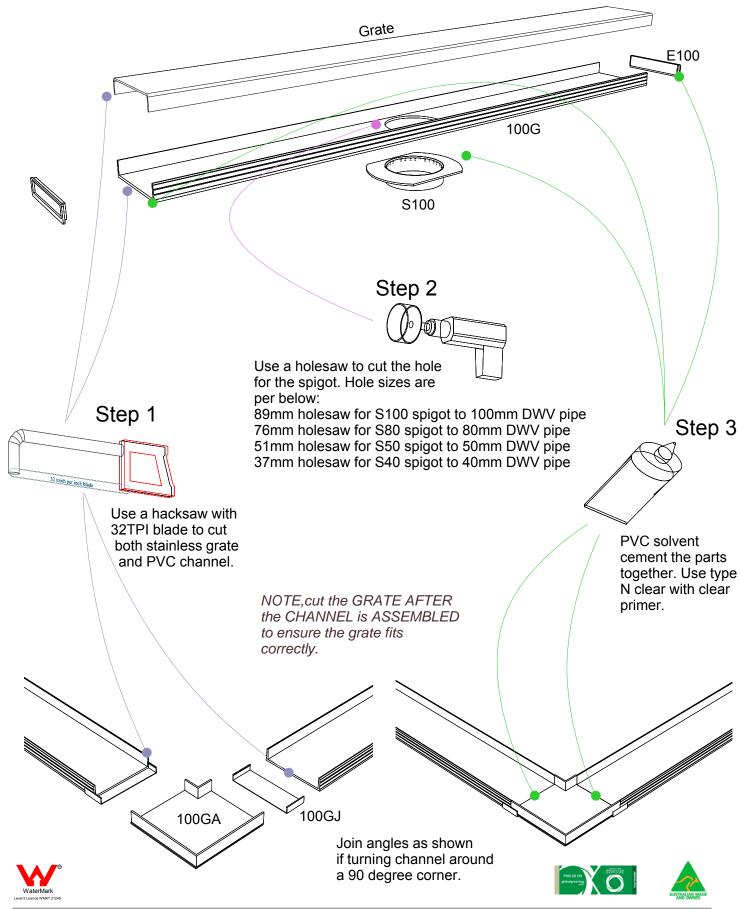




100G20 Assembly

Stormtech

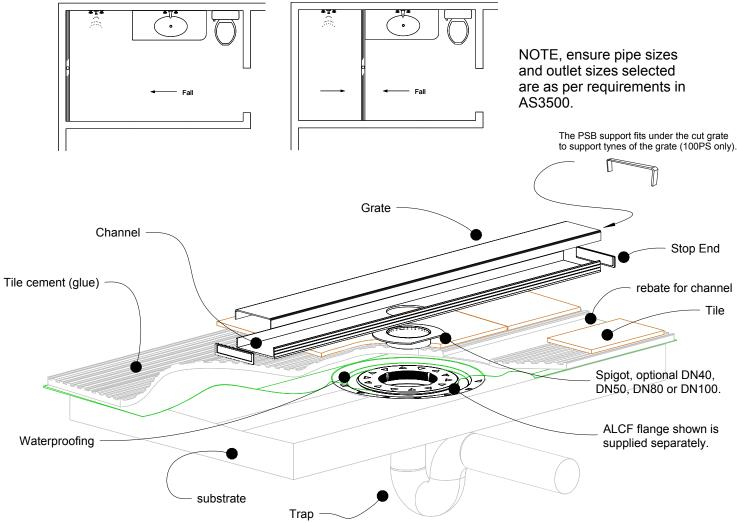
For 100AR20, 100PS20, 100TR20, 100MND20.



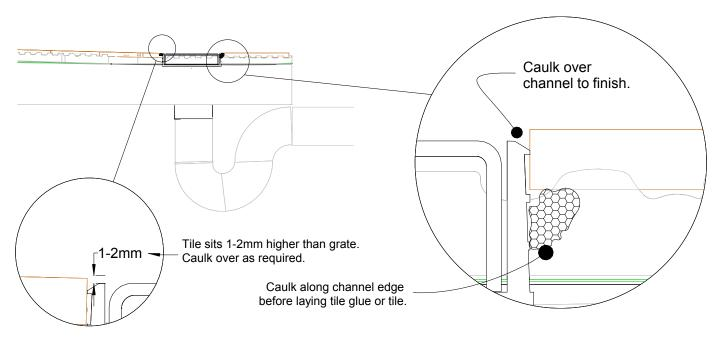
100G20 Bathroom

For 100AR20, 100PS20, 100TR20, 100MND20.





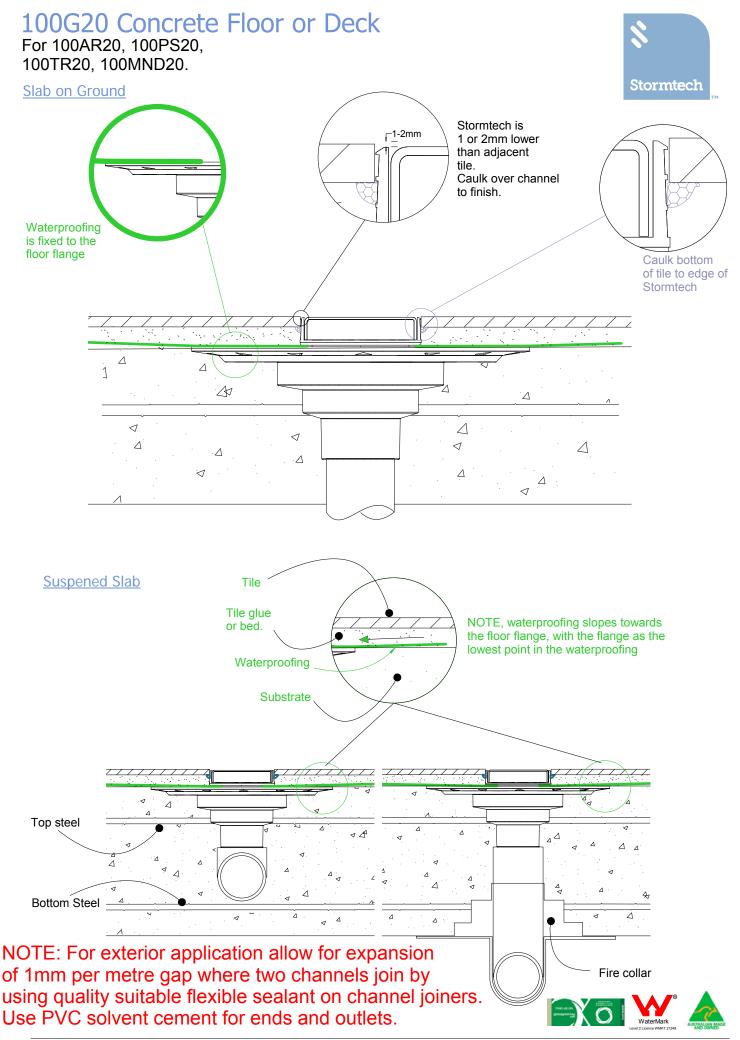
NOTE, this method requires the channel system to be ABOVE and SEPARATE from the WATERPROOFING.







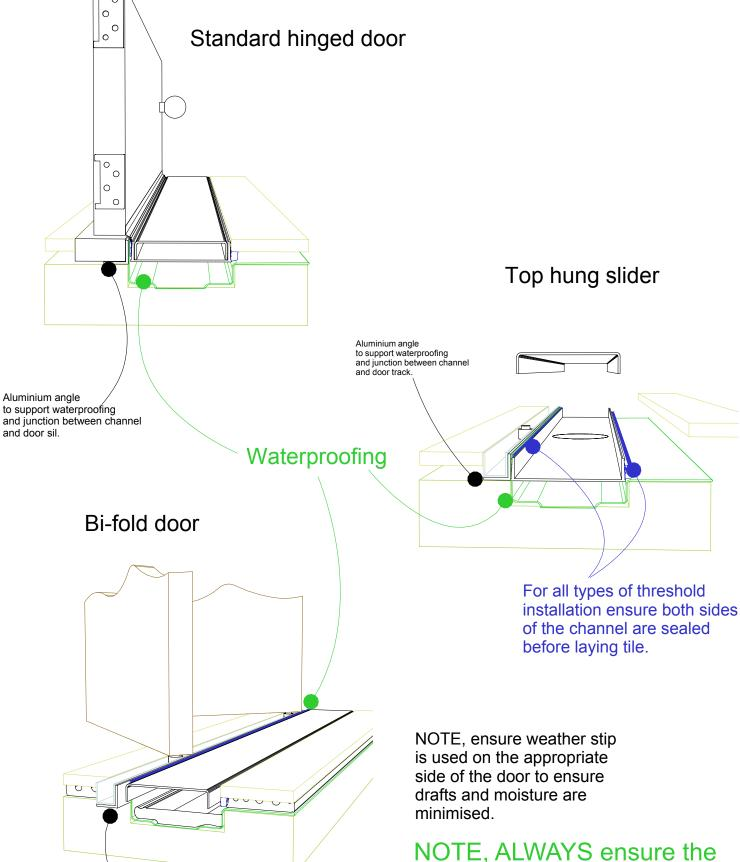




100G20 Threshold installation suggestion

For 100AR20, 100PS20, 100TR20, 100MND20.





Aluminium angle to support waterproofing and junction between channel

and door track.

waterproofing is completed

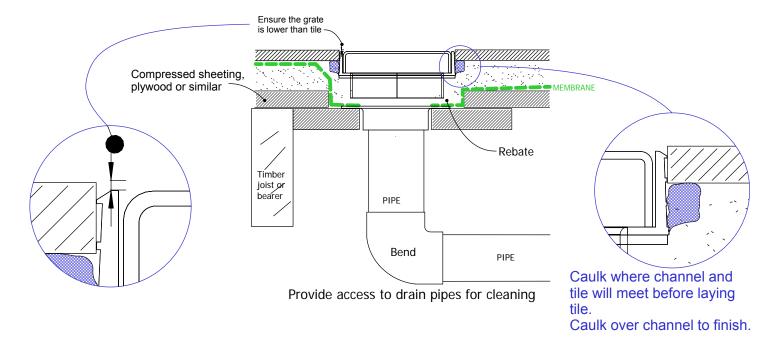
before laying the Stormtech.

100G20 TIMBER FLOOR/DECK

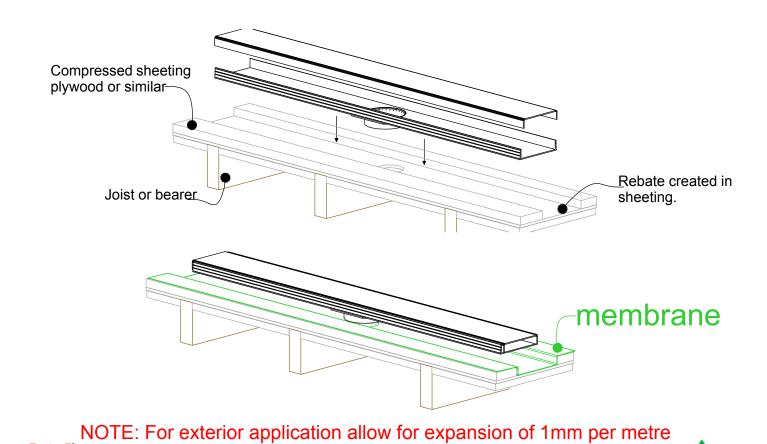
For 100ARG20, 100PSG20, 100TRG20, 100MNDG20.



When 100G20 is running parrallel to joist/bearer



When 100G20 is running perpendicular to joist/bearer

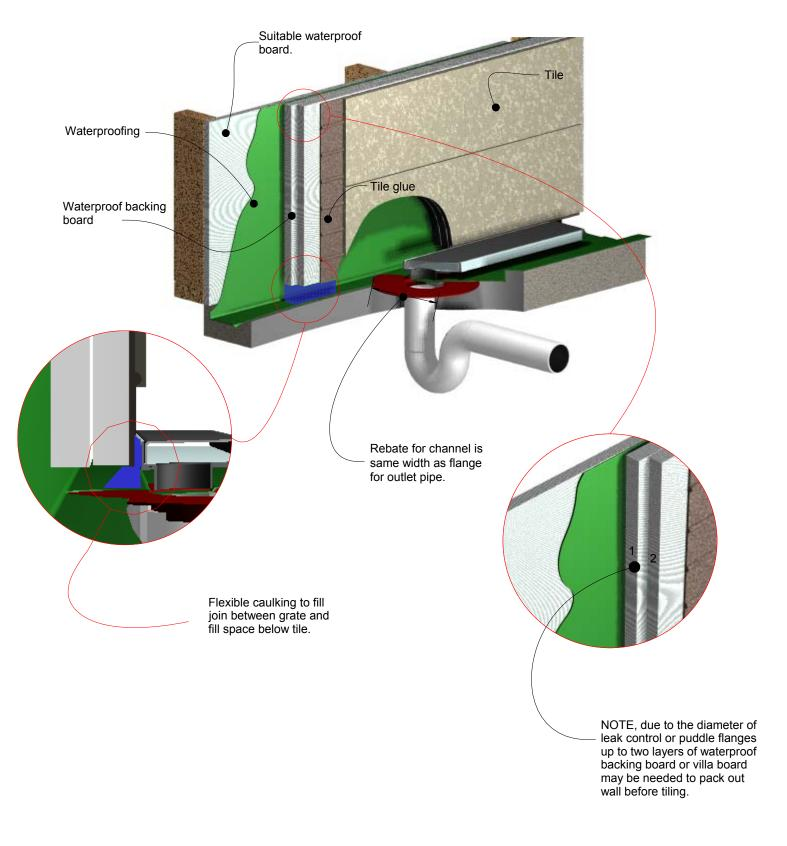


by using quality suitable flexible sealant on channel joins.

100G20 Against Wall

For 100AR20, 100PS20, 100TR20, 100MND20.





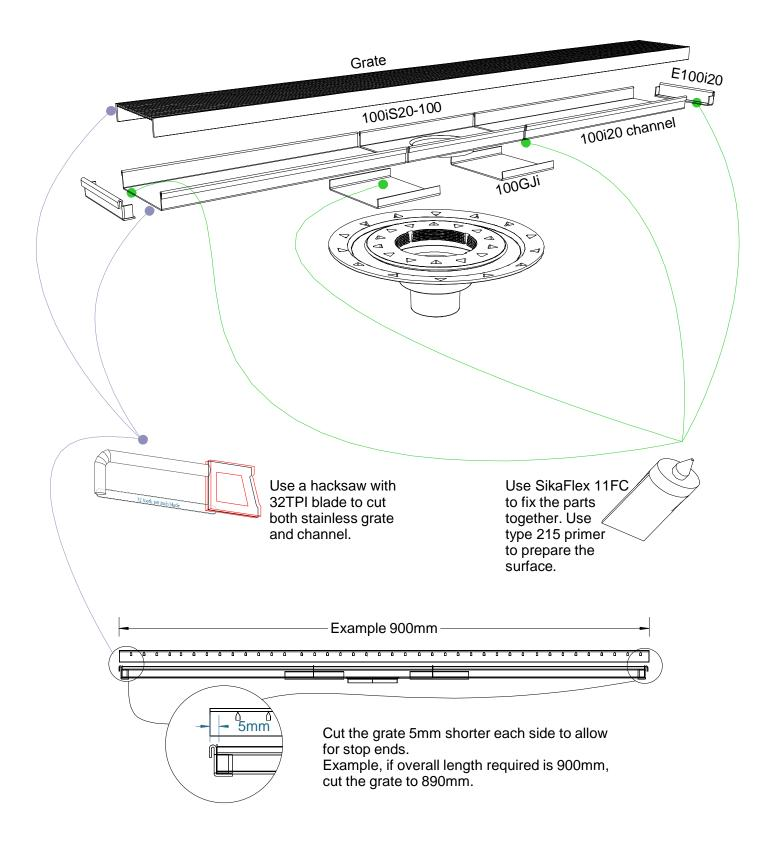






$100i20 \ Assembly \ \ (Kits \ over \ 2m)$









Visit slimlinedrain.co.uk





